# Yirak, 08/04/2011

### Contents

1	"Next round" from 110802	1
<b>2</b>	Comparing gases, 3.125um resolution	<b>2</b>
3	Comparing 3.125um vs. 12.5um resolution	4
4	Comparing size of 'hot CH' region with xenon	6
<b>5</b>	Evolution of the shock front	6
6	Ideal gas runs went nowhere	6
7	Next round	6

# 1 "Next round" from 110802

"I will probably run the above four jobs at 3.125um, as it looks like the lower resolution dampens the Vishniac (just remembered that I need to investigate for the critical  $\gamma$  for Vishniac)."

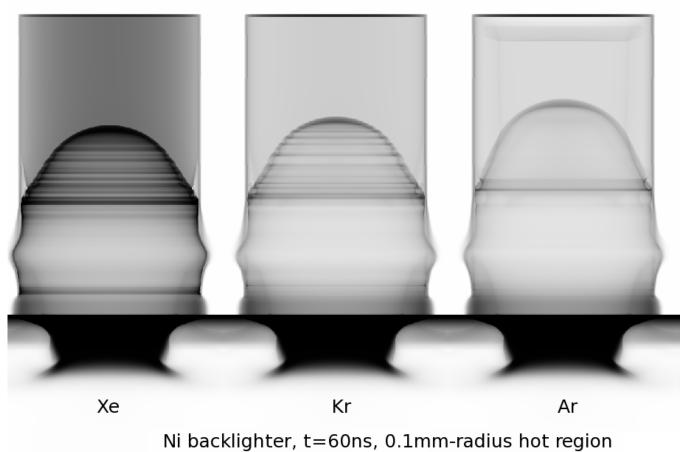
"The main large other goal of course is to get the mixed ideal/SESAME working. I just submitted a job trying air at  $\gamma = 5/3$  ideal gas with the present setup."

I had more success with the first than the second.

### 2 Comparing gases, 3.125um resolution

The main question here is: is there a separation of behavior of the shocks in the different gases, specifically Vishniac? It looks like it.

#### Same Time



70um CH walls

Figure 1: All 4 materials at the same time, t=60ns. 3.125um resolution.

There is a fairly clear distinction between Xe and Ar. Kr is slightly less unstable than Xe. Note also the "wall shocks" with Xe, less apparent with Kr, and absent with Ar.

#### Same Place

The next figure shows Xe, Kr, and Ar at the end of the container:

Note that what looks like Ar potentially going unstable is actually from reflection off the top of the cylinder (cf. previous image).




Figure 2: The three gases at the end of the container.

## 3 Comparing 3.125um vs. 12.5um resolution

Resolution plays a critical role in correctly initiating the instability. Consider:

#### Same Time

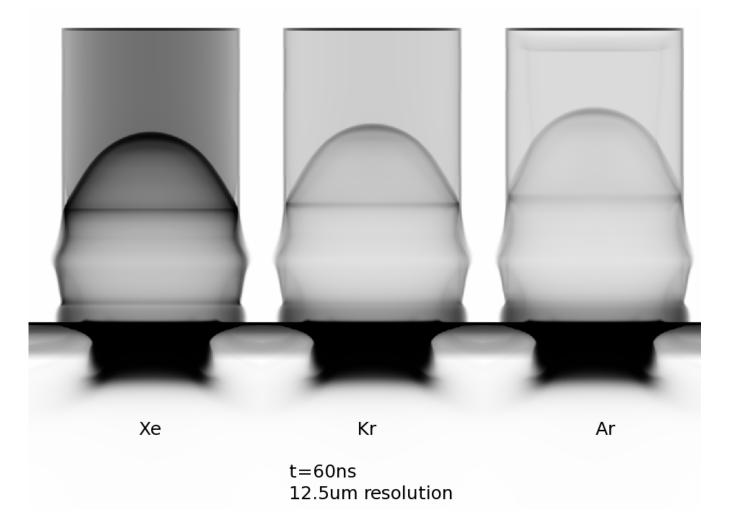


Figure 3: All 4 materials at the same time, t=60ns, at 12.5um resolution.

The instability is completely wiped out. Although, if we look at it at a later time, we see something interesting.

#### Same Place

If you look closely, you can see what appear to be smooth ripples in the shock in Xe and Kr. Damped Vishniac?

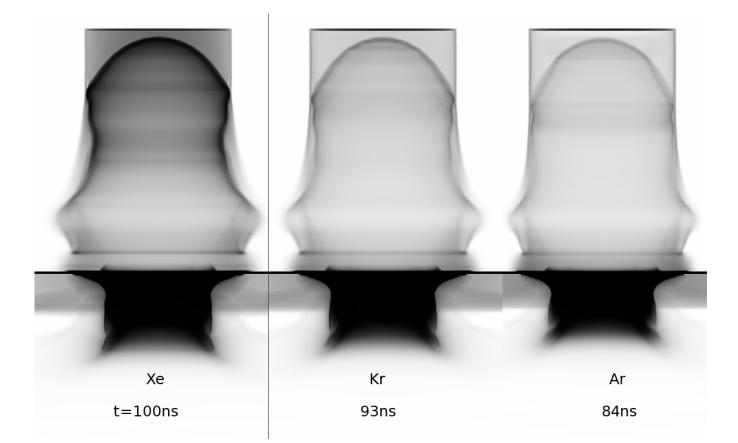


Figure 4: All 4 materials at the same place, 12.5um resolution.

#### 4 Comparing size of 'hot CH' region with xenon

As Bernie pointed out, the size of the 'hot' CH region I started with yields an energy density which is too low: roughly 60eV at t=1ns. The size of the region was 1000um in radius and 250um in height, less an overlapping of the gold washer, of inner radius 800um and height 50um.

I have run two jobs to look at this, varying the region's radius: A) 800um (not covered by the washer), and B) 400um (also not covered by the washer, though I did reduce the washer's inner radius to 400um).

The new energy at 1ns is ~ 100eV and  $\sum 240$ eV, respectively. At 2ns these have dropped to 80 and 150eV, respectively. As the radius<sup>2</sup> for these differs by a factor of 4, I would have expected the energy to increase by this; instead it increases by a factor of 2.5. Perhaps this is due to energy escaping downwards? I've made changes that I think will increase the framerate up to 3ns to look at this.

For the runs I mention starting below, on the assumption that we're aiming for about 150eV, I interpolated the above results and have adopted a radius of 685um.

#### 5 Evolution of the shock front

I didn't have time to make a figure, but for xenon, the shock front initially appears at a strength of about 0.14 g/cc (density jump~ 23.5), which gradually decreases until about 50ns, where it stabilizes to a value around 0.125 g/cc (density jump~ 21) for the rest of the run.

#### 6 Ideal gas runs went nowhere

I intend to look into this a bit more myself and then reach out to crestone support.

#### 7 Next round

Runs I have submitted today (and hopefully won't be sidelined by the cluster going down):

- 1. Xe, Kr, Ar, RF at 3.125um with the new radius and smaller time between HDFs initially
- 2. Xe, Kr at 12.5 with doubled extent in y to see if anything comes of the ripples
- 3. Ar at 1.5625 to see if I can get the instability to happen

Other runs and possibilities:

1. I still need to check if I'm mesh-aligned or not. It appears I might be slightly off in y.